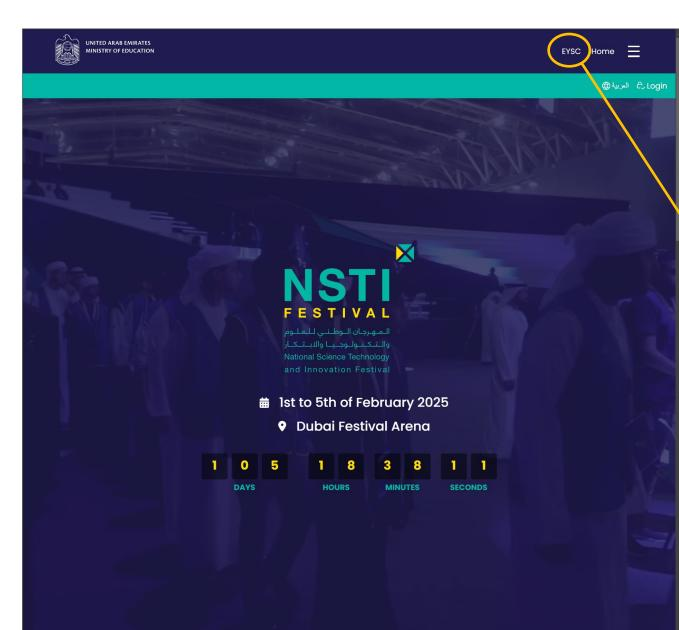


UNITED ARAB EMIRATES MINISTRY OF EDUCATION المهرجان الوطني للعلوم والتكنولوجيا والابتكار National Science Technology and Innovation Festival FESTIVAL



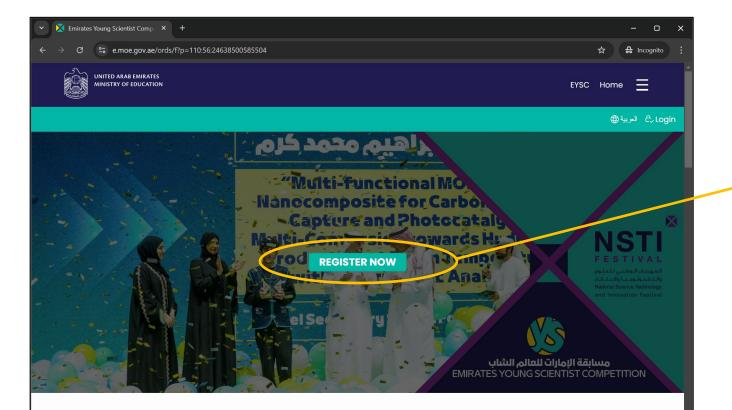
# **Registration Guide**





- Click <u>HERE</u> or type <u>http://nstifestival.ae</u> or search for NSTI Festival in google to access the main NSTI website.
- Go to Emirates Young Scientist page by clicking "EYSC" on the top bar.





## Overview

The Emirates Young Scientist Competition is the centerpiece of the National Science Technology and Innovation (NSTI) Festival, offering a premier platform for students in grades 5 to 12 to showcase their scientific ideas, projects, and research in a science fair setup. Held annually in Dubai, this prestigious competition promotes a passion for science, technology, engineering, and mathematics (STEM) by encouraging students to apply scientific methodology and present innovative solutions. With participation from students in public, private, and vocational education sectors, the competition fosters creativity, critical thinking, and problem-solving skills, all while nurturing future leaders in the fields of science and technology.

Featuring 23 monetary awards, including special awards from government and private entities, the competition recognizes outstanding achievements in various STEM disciplines. The top 100 projects are showcased and evaluated during the five-day NSTI Festival, giving students the opportunity to present their work to esteemed judges and experts. Through this competition, students are empowered to take their passion for science to the next level, gaining valuable experience that supports their educational and professional aspirations, while contributing to the UAE's vision of a scientifically advanced future.



• Click "**REGISTER NOW**" in the main banner OR scroll down and read all the details and click the registration button at the bottom of the page.

## Notes:

- This step should be done by the project's supervisor NOT the student.
- The supervisor will register students in the next steps and assign them to their projects.



Profile Type ( <b>Only teachers can regist</b> Teacher/Supervisor	ter directly) *	Student	
Full Name in English			
Full Name in Arabic			
Email			
Mobile Number 0501234567			
Gender *			
Male	Female		
Emirates ID 784-1234-1234567-1			
School Type			~
Emirate			~
Zone			~
School Name in Arabic			
School Name in English			

Register

Cancel

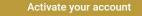
- Supervisors should fill the registration with their details and click "Register"
- Note: you CANNOT create multiple accounts. Make sure you type in your email and Emirates ID correctly.

) M	Female Female	
latic	Verify your email address	×
UNI	Please activate your account through the link you will receive via emai Check your junk mail if you cannot find it.	il in a couple of minutes.
Emir 784	<sup>Email</sup> youremail@domain.com	
Scho Put	Cancel	Confirm
Emirat	e Dhabi	

• You will receive an email to activate your account and set a password



#### NSTI Festival <online.users.NSTI@moe.gov.ae> to me ▼



#### Hello "Your Name in English"

Thank you for registering in NSTI portal, click the button below to activate your account.

### Activate My Account

After activating your account, you can log in and complete the process.

Regards, – NSTI Festival Team Ministry of Education

...

 Check your email (both inbox and Junk/Spam folders) and click

"Activate My Account"

Email	
Cancel	Confirm Email

- Type your email, then click "Confirm Email".
- NOTE: do NOT click enter on your keyboard, click the button "Confirm Email" to avoid any issues.

	Your account has been activated.
	🔓 العربية 🕀 Home
Set a new password	
Email	Set a password for
Confirm password	your account
Cancel Set Password	

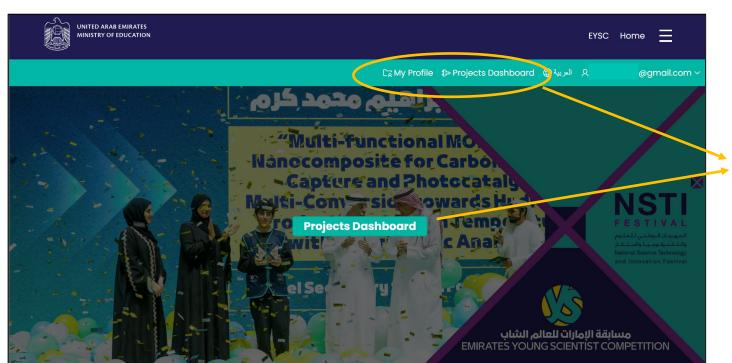
			E	YSC Home 🗮
				🕀 العربية 🕀 Login
	<ul> <li>Construction</li> <li>Cons</li></ul>			
المهرجان الوطني للعلوم والتكنورجيا والابتكار National Science Technology and Innovation Festival	NSTI Festival	Home Next Founder	EYSC Kidspreneurs	
		Conference	Family Festival	
a 🖌 🕨				



- Login with your email and password.
- Make sure you select "Emirates Young Scientist Competition" from the list.
- You can always come back to this page by clicking "Login" in the top bar.
- In case you didn't receive an activation link or you forgot your login credentials click "Lost your password?"



- After you login, proceed to "**Projects Dashboard**" to submit and manage your projects.
- If needed, you can modify your personal details from "My Profile" in the top bar.





The Emirates Young Scientist Competition is the centerpiece of the National Science Technology and Innovation (NSTI) Festival, offering a premier platform for students in grades 5 to 12 to showcase their scientific ideas, projects, and research in a science fair setup. Held annually in Dubai, this prestigious competition promotes a passion for science, technology, engineering, and mathematics (STEM) by encouraging students to apply scientific methodology and present innovative solutions. With participation from students in public, private, and vocational education sectors, the competition fosters creativity, critical thinking, and problem-solving skills, all while nurturing future leaders in the fields of science and technology.

Featuring 23 monetary awards, including special awards from government and private entities, the competition recognizes outstanding achievements in various STEM disciplines. The top 100 projects are showcased and evaluated during the five-day NSTI Festival, giving students the opportunity to present their work to esteemed judges and experts. Through this competition, students are empowered to take their passion for science to the next level, gaining valuable experience that supports their educational and professional aspirations, while contributing to the UAE's vision of a scientifically advanced future.



UNITED ARAB EMIRATES MINISTRY OF EDUCATION

Fill the proposal details and click "Create".

Year = 2025

**My Students** 

Repeat this step for all students.

 $\mathcal{P}_+$  Register a new student to the system

• Make sure each project in the table below has Assigned Student(s). Make sure that the "Status" of the project is "Submitted" and not "Pending".

· Assign the correct student to the correct project from "Students List" section in each project page. · You can always return to each project page by clicking its "Project ID" or "Project Title" below.

Actions ~

• If you are planning to submit multiple projects, you can register ALL your students to the system first by clicking the button below.

 $\mathbf{X}$ 

Home

Next Founde

Conference

EYSC

Kidspreneurs

Family Festival

• Start assigning the correct student to the correct project from the "Students List" section in each project page. • You can also "Remove" or unassign a student from a project in the Students List" section in each project page.

Go

• The table below shows all the students you have registered to EYSC system.

المهرجان اللوطلتى للعللو

0 🎽 👌 💌

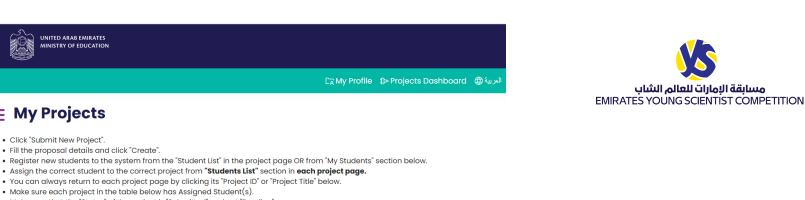
and Innovation Festival FESTIVAI

🚝 My Projects

Q~

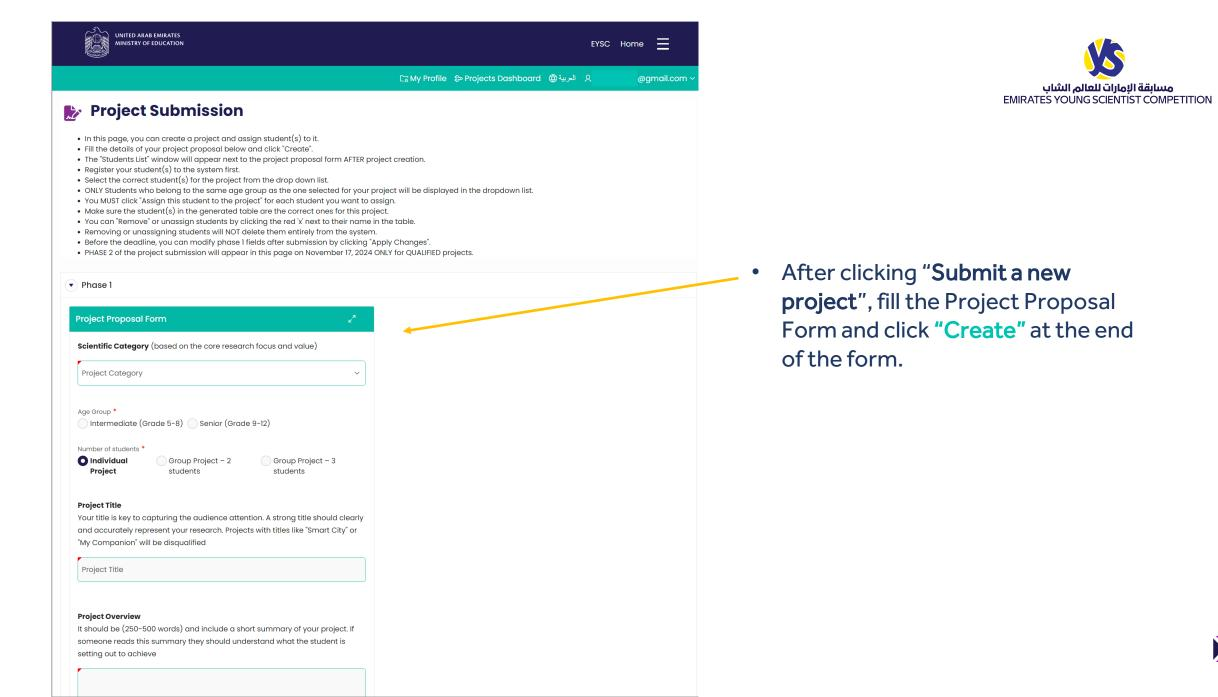
Click "Submit New Project".

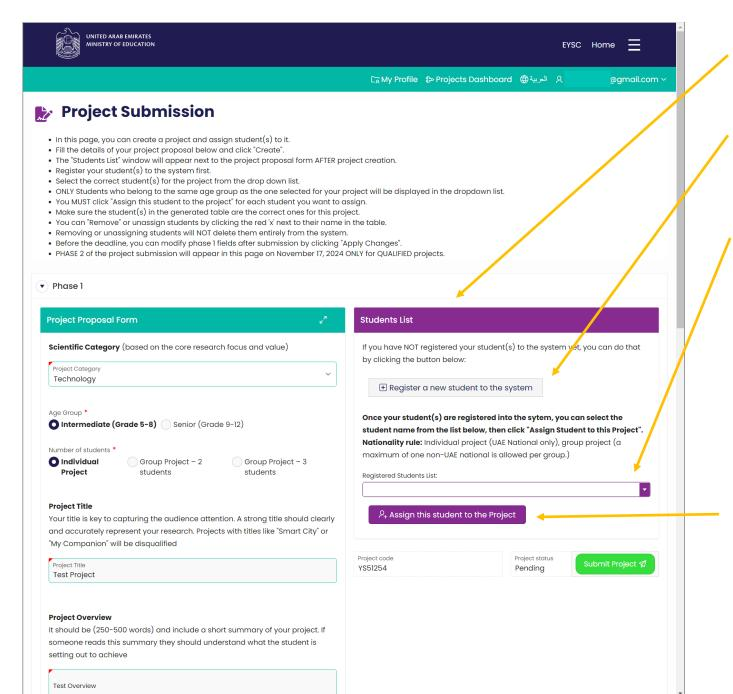
All the projects you register will appear in the table below "My Projects"



•

- You can register ALL your new students to the system Here or within the Project Proposal Page.
- All students you register will appear in the table below "My students"

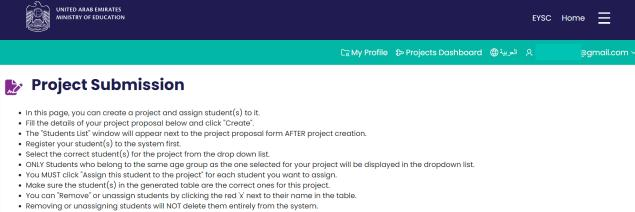




- After you click "Create", the "Students List" section will appear.
- If you have NOT registered your students yet, you can do that by clicking this button
- After student(s) are registered to the system, click the drop-down list and select the correct student for this project.

## Notes:

- Make sure the project age group matches the student's grade level
- Make sure you abide by the nationality criteria.
- After selecting a student, click "Assign this student to the Project"
- Your student should appear in the generated table. Repeat those steps if you have multiple students



- Before the deadline, you can modify phase I fields after submission by clicking "Apply Changes".
- PHASE 2 of the project submission will appear in this page on November 17, 2024 ONLY for QUALIFIED projects.

#### Phase 1

Project Proposa	l Form		2 <sup>7</sup>	Students Lis
Scientific Catego	<b>ry</b> (based on the core research fo	ocus and value)		If you have N by clicking th
Project Category			~	by clicking ti
Technology				+ Regis
Age Group *	(Grade 5-8) Senior (Grade 9-	-12)		Once your st student nan
Number of students	*			Nationality
Individual Project	Group Project – 2 students	Group Project – 3 students		maximum of You cannot of students.
Project Title				Remove
Your title is key to	capturing the audience attention	a. A strong title should c	learly	Remove
and accurately re	epresent your research. Projects w	ith titles like "Smart City	y" or	_ +
"My Companion"	will be disqualified			×

Project Title Test Project

#### **Project Overview**

It should be (250-500 words) and include a short summary of your project. If someone reads this summary they should understand what the student is setting out to achieve

NOT registered your student(s) to the system yet, you can do that he button below:

ster a new student to the system

u canno student		e students as y	you aiready s	elected the	specified	number
emove	Student Name	Nationality	Emirates	Mobile	Email	Grade Level
×	First Student	UNITED ARAB EMIRATES				6
						1 - 1
ct code			Project s	tatus	Submit P	

Make sure that all the correct student(s) for this project are displayed in the table.

- You can click the red 'X' to remove or un assign the student from the project.
- After all the project proposal details and the students are added. Click "Submit Project"



žΞ My	<b>y Proje</b> o	cts								
Click "s	Submit New Pro	oject".								
	proposal deta er new student			"Student List"	in the project p	bage OR from "My Stud	ents" section below.			
						ion in <b>each project pag</b> Project Title" below.	ge.			
	sure each proje sure that the "S				udent(s). d not "Pending".					
🛨 Subm	nit a new proje	ect								
Qv			Go	Actions ~						
•	Year = 2025			$\times$						
		Status	Age	e Group	Category	Number of students	Assigned Student 1	Assigned Student 2	Assigned Student 3	Year
Project ID	Project Title				• • •					
Project ID       YS51254	Test Project	Submitted		e (Grade 5-8)	Technology	1	First Student	-	-	2025
YS51254		Submitted				1	First Student	-	-	2025 1-1 of 1
Y551254	Test Project	Submitted Ents vs all the stu submit mul II students. prrect studer e' or unassig	dents you ha tiple projects nt to the corr gn a student	e (Grade 5-8) ave registerec s, you can reg	Technology d to EYSC system gister ALL your s om the "Studen		first by clicking the bu project page.	Itton below.	-	
Y551254	Test Project <b>y Stucio</b> ble below show are planning to it this step for c assigning the c an also "Remov iter a new stuc	Submitted Ents vs all the stu submit mul Il students. prect studer e" or unassig dent to the s	dents you ha tiple projects nt to the corr gn a student	ave registered s, you can reg rect project fr from a projec	to EYSC system gister ALL your s om the "Studen at in the "Studen	n. tudents to the system its List" section in each	first by clicking the bu project page.		- ssigned to project?	
YS51254 The tai I f you of Repea Start of You co Start of You co Start of You co Start of You co	Test Project <b>y Studio</b> ble below show are planning the sissigning the c an also "Remov ter a new stud	Submitted Ents sall the stu submit mul Il students. prrect studer e' or unassig dent to the s	dents you ha tiple projects int to the corr on a student system	ave registered s, you can reg rect project fr from a projec	Technology d to EYSC syster jister ALL your s om the "Studen ct in the "Studer	n. tudents to the system its List" section in each tts List" section in each	first by clicking the bu project page. project page.			
YS51254           ▲         M           • The tai         If you a           • If you a         Start a           • Start a         You ca           • You ca         You ca           • You ca         Start a	Test Project  Y Stude ble below show are planning tra issigning the c in also "Remov iter a new stud  e Grade Leve	Submitted Ents sall the stu submit mul Il students. prrect studer e' or unassig dent to the s	dents you ha tiple projects int to the corr gn a student system	ave registered s, you can reg rect project fr from a projec	Technology d to EYSC syster jister ALL your s om the "Studen ct in the "Studer	n. tudents to the system its List" section in each tts List" section in each	first by clicking the bu project page. project page.	es Id Year A	ssigned to project?	
YS51254           ▲         M           • The tai         If you a           • If you a         Start a           • Start a         You ca           • You ca         You ca           • You ca         Start a	Test Project  Y Stude ble below show are planning tra issigning the c in also "Remov iter a new stud  e Grade Leve	Submitted Ents sall the stu submit mul Il students. prrect studer e' or unassig dent to the s	dents you ha tiple projects int to the corr gn a student system	ave registered s, you can reg rect project fr from a projec	Technology d to EYSC syster jister ALL your s om the "Studen ct in the "Studer	n. tudents to the system its List" section in each tts List" section in each	first by clicking the bu project page. project page.	es Id Year A	ssigned to project? Yes	
YS51254           ▲         M           • The tai         If you a           • If you a         Start a           • Start a         You ca           • You ca         You ca           • You ca         Start a	Test Project  Y Stude ble below show are planning tra issigning the c in also "Remov iter a new stud  e Grade Leve	Submitted Ents sall the stu submit mul Il students. prrect studer e' or unassig dent to the s	dents you ha tiple projects int to the corr gn a student system	ave registered s, you can reg rect project fr from a projec	Technology d to EYSC syster jister ALL your s om the "Studen ct in the "Studer	n. tudents to the system its List" section in each tts List" section in each	first by clicking the bu project page. project page.	es Id Year A	ssigned to project? Yes	
YS51254           ▲         M           • The tai         If you a           • If you a         Start a           • Start a         You ca           • You ca         You ca           • You ca         Start a	Test Project  Y Stude ble below show are planning tra issigning the c in also "Remov iter a new stud  e Grade Leve	Submitted Ents as all the stu submit mul Ill students. orrect studer e' or unassig dent to the s	dents you had tiple projects int to the corr gn a student system	e (Grade 5-8) ave registered s, you can reg rect project fr from a project	Technology d to EYSC syster jister ALL your s om the "Studen ct in the "Studer	n. tudents to the system its List" section in each tts List" section in each	first by clicking the bu project page. project page. Gender Emirat	esid Year A 2025	ssigned to project? Yes	
YS51254           ▲         M           • The tai         If you a           • If you a         Start a           • Start a         You ca           • You ca         You ca           • You ca         Start a	Test Project  Y Stude ble below show are planning tra issigning the c in also "Remov iter a new stud  e Grade Leve	Submitted	dents you ha tiple projects int to the corr gn a student system	e (Grade 5-8) ave registered s, you can reg rect project fr from a project Email	d to EYSC system jister ALL your s om the "Studen the the Studen	n. tudents to the system its List" section in each tts List" section in each	first by clicking the bu project page. project page. Gender Emirat	es Id Year A	ssigned to project? Yes	

- The Project should appear in the first table in the "Projects Dashboard" page.
- You can modify the project details by clicking the Project ID or its Title
- You can check the assigned students and the status of the project in the same table.
- Make sure your project status is "Submitted. Projects with "Pending" status are incomplete and will NOT be evaluated.

- The student(s) you registered should appear in this table.
- You can verify if a student is Assigned to a project or not from the same table.

For questions and inquiries, contact us via email

nstifestival@moe.gov.ae

**Thank You** 

